2015 Benchmark Scores Report - Main Survey

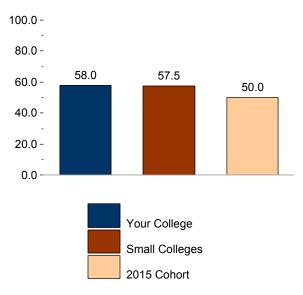
Comparison Group: Small Colleges in the 2015 Cohort*

Entering Students Only

[Weighted]

| | Your College Small Colleges | | | 2015 (| Cohort |
|--------------------------------------|-----------------------------|-------|------------|--------|------------|
| Benchmark | Score | Score | Difference | Score | Difference |
| Early Connections | 58.0 | 57.5 | 0.5 | 50.0 | 8.0 |
| High Expectations and Aspirations | 55.5 | 50.1 | 5.4 | 50.0 | 5.5 |
| Clear Academic Plan and Pathway | 59.1 | 55.7 | 3.4 | 50.0 | 9.1 |
| Effective Track to College Readiness | 45.8 | 51.8 | -6.0 | 50.0 | -4.2 |
| Engaged Learning | 50.4 | 52.4 | -2.1 | 50.0 | 0.4 |
| Academic and Social Support Network | 56.0 | 52.1 | 3.9 | 50.0 | 6.0 |

Survey of Entering Student Engagement Wayne Community College (2015 Administration) 2015 Benchmark Bar Chart - Main Survey Comparison Group: Small Colleges in the 2015 Cohort* Entering Students Only [Weighted] Early Connections (EARLYCON)



* The comparison group and cohort bars on this page INCLUDE your college.

2015 Benchmark Means Report - Main Survey

Comparison Group: Small Colleges in the 2015 Cohort*

Entering Students Only

[Weighted]

Early Connections (EARLYCON)

| | Your College | Small Colleges | | 2015 Cohort | |
|----------------------|---|---|---|--|--|
| Variable | Mean | Mean | Effect Size** | Mean | Effect Size** |
| n to attend this col | lege through th | e end of the fi | rst three week | s of your first | |
| ongly agree | | | | | |
| WELCOME | 4.03 | 4.13 | | 4.02 | |
| FAINFO | 3.70 | 3.66 | | 3.47 | |
| QUALFA | 3.45 | 3.32 | | 3.06 | 0.34** |
| CSTAFNAM | 3.39 | 3.56 | | 3.29 | |
| | to attend this col mgly agree WELCOME FAINFO QUALFA | Variable Mean to attend this college through the second | CollegeSmall CVariableMeanMeanto attend this college through the end of the fillmgly agreeWELCOME4.034.13FAINFO3.703.66QUALFA3.453.32 | College Small Colleges Variable Mean Mean Effect Size** n to attend this college through the end of the first three week mgly agree WELCOME 4.03 4.13 FAINFO 3.70 3.66 QUALFA 3.45 3.32 | College Small Colleges 2015 C Variable Mean Mean Effect Size** Mean to attend this college through the end of the first three weeks of your first mgly agree 4.13 4.02 VELCOME 4.03 4.13 4.02 FAINFO 3.70 3.66 3.47 QUALFA 3.45 3.32 3.06 |

^{*} The comparison group and cohort columns on this page EXCLUDE your college.

2015 Benchmark Frequency Distributions - Main Survey

Comparison Group: Small Colleges in the 2015 Cohort*

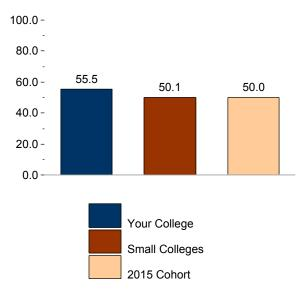
Entering Students Only

[Weighted]

Early Connections (EARLYCON)

| | | | Your C | ollege | Small C | olleges | 2015 (| ohort |
|--|-----------------|---|-----------------|-------------|-----------------|------------|--------|---------|
| Item | Variable | Responses | Count | Percent | Count | Percent | Count | Percent |
| Item 18: Think about your experiences from the | ne time of your | decision to attend this college through the end o | of the first th | ree weeks c | of your first s | emester/qu | arter. | |
| 18a. The very first time I came to this college I felt welcome [EARLYCON] | WELCOME | Strongly disagree | 1 | 0.4 | 108 | 0.5 | 710 | 0.7 |
| | | Disagree | 2 | 1.3 | 304 | 1.4 | 1,837 | 1.9 |
| | | Neutral | 41 | 25.7 | 3,699 | 17.3 | 21,250 | 22.1 |
| | | Agree | 65 | 40.7 | 9,832 | 46.0 | 43,459 | 45.3 |
| | | Strongly agree | 51 | 31.9 | 7,422 | 34.7 | 28,731 | 29.9 |
| | | Total | 160 | 100.0 | 21,365 | 100.0 | 95,986 | 100.0 |
| 18i. The college provided me with adequate information about financial assistance | FAINFO | Strongly disagree | 9 | 5.6 | 912 | 4.3 | 6,105 | 6.4 |
| (scholarships, grants, loans, etc.) [EARLYCON] | | Disagree | 15 | 9.6 | 2,348 | 11.0 | 13,358 | 13.9 |
| [] | | Neutral | 37 | 23.4 | 5,012 | 23.5 | 24,978 | 26.1 |
| | | Agree | 51 | 32.2 | 7,859 | 36.8 | 32,438 | 33.9 |
| | | Strongly agree | 46 | 29.2 | 5,210 | 24.4 | 18,932 | 19.8 |
| | | Total | 158 | 100.0 | 21,341 | 100.0 | 95,811 | 100.0 |
| 18j. A college staff member helped me determine whether I qualified for financial | QUALFA | Strongly disagree | 11 | 7.1 | 1,545 | 7.3 | 10,137 | 10.6 |
| assistance [EARLYCON] | | Disagree | 28 | 17.7 | 4,212 | 19.8 | 24,298 | 25.4 |
| | | Neutral | 35 | 22.0 | 5,521 | 25.9 | 25,254 | 26.4 |
| | | Agree | 46 | 28.9 | 5,849 | 27.5 | 21,935 | 22.9 |
| | | Strongly agree | 39 | 24.3 | 4,158 | 19.5 | 13,972 | 14.6 |
| | | Total | 160 | 100.0 | 21,285 | 100.0 | 95,596 | 100.0 |
| 18p. At least one college staff member (other than an instructor) learned my name | CSTAFNAM | Strongly disagree | 15 | 9.4 | 1,765 | 8.3 | 11,833 | 12.4 |
| [EARLYCON] | | Disagree | 33 | 20.4 | 3,417 | 16.0 | 19,482 | 20.4 |
| | | Neutral | 31 | 19.6 | 3,555 | 16.7 | 16,978 | 17.7 |
| | | Agree | 37 | 23.4 | 6,206 | 29.1 | 24,275 | 25.4 |
| | | Strongly agree | 43 | 27.2 | 6,374 | 29.9 | 23,122 | 24.2 |
| | | Total | 160 | 100.0 | 21,318 | 100.0 | 95,690 | 100.0 |
| Item 23 | | | | | | | | |
| 23. Was a specific person assigned to you so you could see him/her each time you | ASNPERS | Yes | 71 | 44.2 | 8,460 | 40.7 | 28,637 | 30.8 |
| needed information or assistance? | | No | 90 | 55.8 | 12,311 | 59.3 | 64,306 | 69.2 |
| | | Total | 160 | 100.0 | 20,771 | 100.0 | 92,943 | 100.0 |

Survey of Entering Student Engagement Wayne Community College (2015 Administration) 2015 Benchmark Bar Chart - Main Survey Comparison Group: Small Colleges in the 2015 Cohort* Entering Students Only [Weighted] High Expectations and Aspirations (HIEXPECT)



* The comparison group and cohort bars on this page INCLUDE your college.

2015 Benchmark Means Report - Main Survey

Comparison Group: Small Colleges in the 2015 Cohort*

Entering Students Only

[Weighted]

High Expectations and Aspirations (HIEXPECT)

| | | Your College | Small Colleges | | 2015 C | ohort |
|---|----------------------|-----------------|-----------------|------------------|-----------------|------------------|
| Item | Variable | Mean | Mean | Effect Size** | Mean | Effect Size** |
| Item 18: Think about your experiences from the time of your decisior semester/quarter. | n to attend this col | lege through th | e end of the fi | rst three week | s of your first | |
| 1 = Strongly disagree, 2 = Disagree, 3 = Neutral, 4 = Agree, 5 = Stro | ingly agree | | | | | |
| 18b. The instructors at this college want me to succeed [HIEXPECT] | WNTSCCD | 4.29 | 4.34 | | 4.29 | |
| 18t. I have the motivation to do what it takes to succeed in college [HIEXPECT] | ITTAKES | 4.44 | 4.41 | | 4.40 | |
| 18u. I am prepared academically to succeed in college [HIEXPECT] | ACPRPRD | 4.27 | 4.30 | | 4.28 | |
| Item 19: During the first three weeks of your first semester/quarter a | t this college, abo | ut how often di | d you do the fo | ollowing? | | |
| 1 = Never, 2 = Once, 3 = Two or three times, 4 = Four or more times | S | | | | | |
| 19c. Turn in an assignment late [HIEXPECT] | LATETURN | 1.31 | 1.47 | | 1.45 | |
| 19d. Not turn in an assignment [HIEXPECT] | NOTTURN | 1.26 | 1.36 | | 1.39 | |
| 19f. Come to class without completing readings or assignments [HIEXPECT] | NOTCOMPL | 1.41 | 1.60 | | 1.61 | |
| 19s. Skip class [HIEXPECT] | SKIPCL | 1.25 | 1.36 | | 1.34 | |

^{*} The comparison group and cohort columns on this page EXCLUDE your college.

2015 Benchmark Frequency Distributions - Main Survey

Comparison Group: Small Colleges in the 2015 Cohort*

Entering Students Only

[Weighted]

High Expectations and Aspirations (HIEXPECT)

| | | | Your C | ollege | Small C | olleges | 2015 (| Cohort |
|---|-------------------|---|-----------------|-------------|-----------------|-------------|--------|---------|
| Item | Variable | Responses | Count | Percent | Count | Percent | Count | Percent |
| Item 18: Think about your experiences from t | the time of your | decision to attend this college through the end o | of the first th | ree weeks c | of your first s | semester/qu | arter. | |
| 18b. The instructors at this college want me | WNTSCCD | Strongly disagree | 1 | 0.4 | 29 | 0.1 | 188 | 0.2 |
| to succeed [HIEXPECT] | | Disagree | 0 | N/A | 117 | 0.6 | 619 | 0.6 |
| | | Neutral | 24 | 15.1 | 2,056 | 9.7 | 10,831 | 11.3 |
| | | Agree | 61 | 39.0 | 9,379 | 44.1 | 43,932 | 46.0 |
| | | Strongly agree | 71 | 45.5 | 9,685 | 45.5 | 39,890 | 41.8 |
| | | Total | 157 | 100.0 | 21,267 | 100.0 | 95,461 | 100.0 |
| 18t. I have the motivation to do what it takes to succeed in college [HIEXPECT] | ITTAKES | Strongly disagree | 1 | 0.4 | 84 | 0.4 | 456 | 0.5 |
| | | Disagree | 1 | 0.4 | 234 | 1.1 | 1,225 | 1.3 |
| | | Neutral | 19 | 11.7 | 1,891 | 8.9 | 9,014 | 9.4 |
| | | Agree | 48 | 29.8 | 7,765 | 36.5 | 34,282 | 35.9 |
| | | Strongly agree | 92 | 57.6 | 11,325 | 53.2 | 50,595 | 52.9 |
| | | Total | 160 | 100.0 | 21,298 | 100.0 | 95,571 | 100.0 |
| 18u. I am prepared academically to succeed in college [HIEXPECT] | ACPRPRD | Strongly disagree | 2 | 1.5 | 84 | 0.4 | 505 | 0.5 |
| | | Disagree | 2 | 1.5 | 328 | 1.5 | 1,458 | 1.5 |
| | | Neutral | 22 | 13.9 | 2,539 | 11.9 | 12,369 | 12.9 |
| | | Agree | 54 | 34.0 | 8,582 | 40.2 | 37,611 | 39.3 |
| | | Strongly agree | 78 | 49.0 | 9,793 | 45.9 | 43,861 | 45.8 |
| | | Total | 160 | 100.0 | 21,327 | 100.0 | 95,804 | 100.0 |
| Item 19: During the first three weeks of your | first semester/qu | uarter at this college, about how often did you d | o the followi | ng? | | | | |
| 19c. Turn in an assignment late [HIEXPECT] | LATETURN | Never | 122 | 74.4 | 13,693 | 64.0 | 63,082 | 65.6 |
| | | Once | 35 | 21.4 | 5,622 | 26.3 | 24,319 | 25.3 |
| | | Two or three times | 6 | 3.4 | 1,845 | 8.6 | 7,643 | 8.0 |
| | | Four or more times | 1 | 0.8 | 252 | 1.2 | 1,072 | 1.1 |
| | | Total | 164 | 100.0 | 21,412 | 100.0 | 96,116 | 100.0 |
| 19d. Not turn in an assignment [HIEXPECT] | NOTTURN | Never | 129 | 80.7 | 15,390 | 73.2 | 67,589 | 71.4 |
| | | Once | 23 | 14.4 | 4,022 | 19.1 | 19,140 | 20.2 |
| | | Two or three times | 5 | 2.9 | 1,265 | 6.0 | 6,300 | 6.7 |
| | | Four or more times | 3 | 2.0 | 356 | 1.7 | 1,633 | 1.7 |
| | | Total | 160 | 100.0 | 21,033 | 100.0 | 94,662 | 100.0 |
| 19f. Come to class without completing readings or assignments [HIEXPECT] | NOTCOMPL | Never | 116 | 70.4 | 12,278 | 57.3 | 54,482 | 56.6 |
| reauings of assignments [MEAPEOT] | | Once | 36 | 21.8 | 6,115 | 28.5 | 27,855 | 29.0 |
| | | Two or three times | 6 | 4.0 | 2,449 | 11.4 | 11,125 | 11.6 |
| | | Four or more times | 6 | 3.8 | 587 | 2.7 | 2,753 | 2.9 |
| | | Total | 164 | 100.0 | 21,428 | 100.0 | 96,214 | 100.0 |

2015 Benchmark Frequency Distributions - Main Survey

Comparison Group: Small Colleges in the 2015 Cohort*

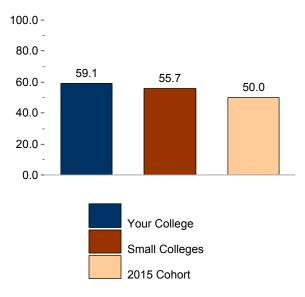
Entering Students Only

[Weighted]

High Expectations and Aspirations (HIEXPECT)

| | | | Your C | ollege | Small Colleges | | 2015 Cohort | |
|---|--------------------|--------------------|---------------|--------|----------------|---------|-------------|---------|
| Item | Variable Responses | | Count Percent | | Count | Percent | Count | Percent |
| Item 19: During the first three weeks of your first semester/quarter at this college, about how often did you do the following? | | | | | | | | |
| 19s. Skip class [HIEXPECT] | SKIPCL | Never | 139 | 85.0 | 15,846 | 73.8 | 72,576 | 75.3 |
| | | Once | 11 | 6.7 | 3,797 | 17.7 | 16,358 | 17.0 |
| | | Two or three times | 11 | 6.8 | 1,503 | 7.0 | 6,211 | 6.4 |
| | | Four or more times | 2 | 1.5 | 316 | 1.5 | 1,242 | 1.3 |
| | | Total | 164 | 100.0 | 21,462 | 100.0 | 96,388 | 100.0 |

Survey of Entering Student Engagement Wayne Community College (2015 Administration) 2015 Benchmark Bar Chart - Main Survey Comparison Group: Small Colleges in the 2015 Cohort* Entering Students Only [Weighted] Clear Academic Plan and Pathway (ACADPLAN)



* The comparison group and cohort bars on this page INCLUDE your college.

2015 Benchmark Means Report - Main Survey

Comparison Group: Small Colleges in the 2015 Cohort*

Entering Students Only

[Weighted]

Clear Academic Plan and Pathway (ACADPLAN)

| | | Your College | Small C | olleges | 2015 Cohort | |
|--|-------------------|------------------|------------------|------------------|-----------------|------------------|
| Item | Variable | Mean | Mean | Effect Size** | Mean | Effect Size** |
| Item 18: Think about your experiences from the time of your decision semester/quarter. | to attend this co | llege through th | ne end of the fi | st three week | s of your first | |
| 1 = Strongly disagree, 2 = Disagree, 3 = Neutral, 4 = Agree, 5 = Stro | ngly agree | | | | | |
| 18d. I was able to meet with an academic advisor at times convenient for me [ACADPLAN] | AACONTIM | 4.12 | 3.97 | | 3.79 | 0.35** |
| 18e. An advisor helped me to select a course of study, program, or major [ACADPLAN] | AASELMAJ | 4.04 | 3.88 | | 3.70 | 0.31** |
| 18f. An advisor helped me to set academic goals and to create a plan for achieving them [ACADPLAN] | ACADGOAL | 3.57 | 3.49 | | 3.32 | |
| 18g. An advisor helped me to identify the courses I needed to take during my first semester/quarter [ACADPLAN] | CRSADV | 4.18 | 4.09 | | 3.90 | 0.27** |
| 18h. A college staff member talked with me about my commitments outside of school (work, children, dependents, etc.) to help me figure out how many courses to take [ACADPLAN] | OSCOMM | 3.22 | 3.08 | | 2.90 | 0.28** |

^{*} The comparison group and cohort columns on this page EXCLUDE your college.

2015 Benchmark Frequency Distributions - Main Survey

Comparison Group: Small Colleges in the 2015 Cohort*

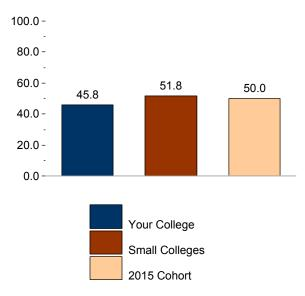
Entering Students Only

[Weighted]

Clear Academic Plan and Pathway (ACADPLAN)

| | | | Your C | ollege | Small C | olleges | 2015 C | Cohort |
|---|-------------------|---|-----------------|-------------|-----------------|------------|--------|---------|
| Item | Variable | Responses | Count | Percent | Count | Percent | Count | Percent |
| Item 18: Think about your experiences from t | he time of your (| decision to attend this college through the end o | of the first th | ree weeks c | of your first s | emester/qu | arter. | |
| 18d. I was able to meet with an academic | AACONTIM | Strongly disagree | 1 | 0.8 | 347 | 1.6 | 2,322 | 2.4 |
| advisor at times convenient for me [ACADPLAN] | | Disagree | 2 | 1.3 | 1,054 | 5.0 | 6,846 | 7.2 |
| | | Neutral | 30 | 18.6 | 4,190 | 19.8 | 23,886 | 25.1 |
| | | Agree | 69 | 43.6 | 8,970 | 42.3 | 37,570 | 39.5 |
| | | Strongly agree | 57 | 35.7 | 6,642 | 31.3 | 24,506 | 25.8 |
| | | Total | 160 | 100.0 | 21,203 | 100.0 | 95,129 | 100.0 |
| 18e. An advisor helped me to select a course of study, program, or major | AASELMAJ | Strongly disagree | 3 | 2.1 | 729 | 3.4 | 4,756 | 5.0 |
| [ACADPLAN] | | Disagree | 16 | 10.2 | 2,025 | 9.5 | 11,885 | 12.4 |
| | | Neutral | 17 | 10.9 | 3,603 | 16.9 | 18,185 | 19.0 |
| | | Agree | 57 | 35.4 | 7,721 | 36.2 | 33,611 | 35.1 |
| | | Strongly agree | 66 | 41.4 | 7,269 | 34.1 | 27,340 | 28.5 |
| | | Total | 160 | 100.0 | 21,347 | 100.0 | 95,777 | 100.0 |
| 18f. An advisor helped me to set academic goals and to create a plan for achieving | ACADGOAL | Strongly disagree | 5 | 3.2 | 921 | 4.3 | 6,125 | 6.4 |
| them [ACADPLAN] | | Disagree | 32 | 19.9 | 3,316 | 15.6 | 18,382 | 19.2 |
| | | Neutral | 36 | 22.3 | 6,086 | 28.6 | 27,952 | 29.2 |
| | | Agree | 41 | 25.9 | 6,346 | 29.8 | 25,527 | 26.7 |
| | | Strongly agree | 46 | 28.7 | 4,629 | 21.7 | 17,652 | 18.5 |
| | | Total | 160 | 100.0 | 21,298 | 100.0 | 95,639 | 100.0 |
| 18g. An advisor helped me to identify the courses I needed to take during my first | CRSADV | Strongly disagree | 1 | 0.4 | 442 | 2.1 | 3,666 | 3.8 |
| semester/quarter [ACADPLAN] | | Disagree | 7 | 4.6 | 1,155 | 5.4 | 7,834 | 8.2 |
| | | Neutral | 15 | 9.2 | 2,566 | 12.0 | 13,776 | 14.4 |
| | | Agree | 78 | 48.5 | 9,012 | 42.2 | 39,436 | 41.2 |
| | | Strongly agree | 60 | 37.2 | 8,160 | 38.2 | 31,057 | 32.4 |
| | | Total | 160 | 100.0 | 21,335 | 100.0 | 95,769 | 100.0 |
| 18h. A college staff member talked with me about my commitments outside of school | OSCOMM | Strongly disagree | 21 | 13.2 | 2,011 | 9.4 | 11,683 | 12.2 |
| (work, children, dependents, etc.) to help me figure out how many courses to take | | Disagree | 34 | 20.9 | 5,589 | 26.2 | 28,900 | 30.2 |
| [ACADPLAN] | | Neutral | 30 | 19.0 | 5,614 | 26.3 | 24,599 | 25.7 |
| | | Agree | 38 | 23.8 | 4,824 | 22.6 | 18,781 | 19.6 |
| | | Strongly agree | 37 | 23.0 | 3,290 | 15.4 | 11,815 | 12.3 |
| | | Total | 160 | 100.0 | 21,328 | 100.0 | 95,778 | 100.0 |

Survey of Entering Student Engagement Wayne Community College (2015 Administration) 2015 Benchmark Bar Chart - Main Survey Comparison Group: Small Colleges in the 2015 Cohort* Entering Students Only [Weighted] Effective Track to College Readiness (COLLREAD)



* The comparison group and cohort bars on this page INCLUDE your college.

2015 Benchmark Means Report - Main Survey

Comparison Group: Small Colleges in the 2015 Cohort*

Entering Students Only

[Weighted]

Effective Track to College Readiness (COLLREAD)

| | | Your College | Small C | olleges | 2015 Cohort | |
|--|-------------|-----------------|-----------------|------------------|-----------------|------------------|
| Item | Variable | Mean | Mean | Effect Size** | Mean | Effect Size** |
| tem 21: Think about your experiences from the time of your decisio emester/quarter. Within a class, or through another experience at | | lege through th | e end of the fi | st three week | s of your first | |
| I = Strongly disagree, 2 = Disagree, 3 = Neutral, 4 = Agree, 5 = Stro | ongly agree | | | | | |
| 21a. I learned to improve my study skills (listening, note taking, nighlighting readings, working with others, etc.) [COLLREAD] | LNDSTUDY | 4.19 | 4.03 | | 3.99 | |
| 21b. I learned to understand my academic strengths and veaknesses [COLLREAD] | LNDACAWK | 4.11 | 3.98 | | 3.94 | |
| 21c. I learned skills and strategies to improve my test-taking ability COLLREAD] | LNDSKLLS | 3.94 | 3.70 | | 3.63 | 0.30** |

* The comparison group and cohort columns on this page EXCLUDE your college.

2015 Benchmark Frequency Distributions - Main Survey

Comparison Group: Small Colleges in the 2015 Cohort*

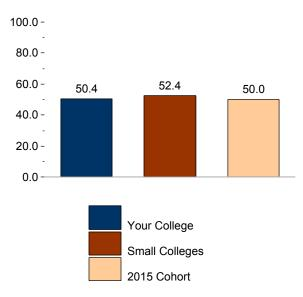
Entering Students Only

[Weighted]

Effective Track to College Readiness (COLLREAD)

| | | | Your C | ollege | Small C | olleges | 2015 0 | ohort |
|---|-----------------|---|-----------------|-------------|-----------------|-------------|---------------|------------|
| Item | Variable | Responses | Count | Percent | Count | Percent | Count | Percent |
| Item 12: Think about your experiences from the | ne time of your | decision to attend this college through the end o | of the first th | ree weeks o | of your first s | emester/qua | arter. | |
| 12a. Before I could register for classes, I was required to take a placement test (COMPASS, ASSET, ACCUPLACER, SAT, | REQPTEST | Yes | 113 | 71.1 | 18,133 | 85.4 | 78,991 | 82.9 |
| ACT, etc.) to assess my skills in reading, writing, and/or math [COLLREAD] | | No | 46 | 28.9 | 3,088 | 14.6 | 16,293 | 17.1 |
| | | Total | 158 | 100.0 | 21,221 | 100.0 | 95,284 | 100.0 |
| 12b. I took a placement test (COMPASS, ASSET, ACCUPLACER, SAT, ACT, etc.) | TKPTEST | Yes | 113 | 71.7 | 18,583 | 89.6 | 80,993 | 87.2 |
| [COLLREAD] | | No | 45 | 28.3 | 2,164 | 10.4 | 11,922 | 12.8 |
| | | Total | 158 | 100.0 | 20,747 | 100.0 | 92,915 | 100.0 |
| Item 14 | | | | | | | | |
| 14. This college required me to enroll in classes indicated by my placement test | REQCLASS | Yes | 91 | 57.6 | 14,496 | 68.5 | 64,242 | 67.6 |
| scores during my first semester/quarter [COLLREAD] | | No | 67 | 42.4 | 6,666 | 31.5 | 30,740 | 32.4 |
| | | Total | 158 | 100.0 | 21,162 | 100.0 | 94,982 | 100.0 |
| Item 21: Think about your experiences from the or through another experience at this college: | | decision to attend this college through the end o | of the first th | ree weeks o | of your first s | emester/qu | arter. Withir | n a class, |
| 21a. I learned to improve my study skills (listening, note taking, highlighting readings, | LNDSTUDY | Strongly disagree | 1 | 0.8 | 300 | 1.4 | 1,541 | 1.6 |
| working with others, etc.) [COLLREAD] | | Disagree | 3 | 1.6 | 816 | 3.8 | 3,850 | 4.0 |
| | | Neutral | 28 | 16.8 | 4,168 | 19.5 | 19,406 | 20.2 |
| | | Agree | 65 | 39.2 | 8,755 | 41.0 | 40,365 | 42.1 |
| | | Strongly agree | 68 | 41.5 | 7,321 | 34.3 | 30,731 | 32.0 |
| | | Total | 165 | 100.0 | 21,359 | 100.0 | 95,893 | 100.0 |
| 21b. I learned to understand my academic strengths and weaknesses [COLLREAD] | LNDACAWK | Strongly disagree | 1 | 0.4 | 250 | 1.2 | 1,229 | 1.3 |
| ······ | | Disagree | 3 | 2.0 | 753 | 3.5 | 3,691 | 3.9 |
| | | Neutral | 29 | 17.5 | 4,453 | 20.9 | 21,481 | 22.4 |
| | | Agree | 76 | 46.0 | 9,554 | 44.8 | 42,397 | 44.3 |
| | | Strongly agree | 56 | 34.1 | 6,330 | 29.7 | 26,997 | 28.2 |
| | | Total | 165 | 100.0 | 21,340 | 100.0 | 95,795 | 100.0 |
| 21c. I learned skills and strategies to improve my test-taking ability [COLLREAD] | LNDSKLLS | Strongly disagree | 1 | 0.8 | 535 | 2.5 | 2,723 | 2.8 |
| | | Disagree | 11 | 6.6 | 1,914 | 9.0 | 9,473 | 9.9 |
| | | Neutral | 38 | 22.9 | 6,447 | 30.2 | 30,254 | 31.6 |
| | | Agree | 61 | 37.2 | 7,034 | 33.0 | 30,995 | 32.3 |
| | | Strongly agree | 53 | 32.4 | 5,408 | 25.3 | 22,367 | 23.3 |
| | | Total | 165 | 100.0 | 21,338 | 100.0 | 95,811 | 100.0 |

Survey of Entering Student Engagement Wayne Community College (2015 Administration) 2015 Benchmark Bar Chart - Main Survey Comparison Group: Small Colleges in the 2015 Cohort* Entering Students Only [Weighted] Engaged Learning (ENGAGLRN)



* The comparison group and cohort bars on this page INCLUDE your college.

2015 Benchmark Means Report - Main Survey

Comparison Group: Small Colleges in the 2015 Cohort*

Entering Students Only

[Weighted]

Engaged Learning (ENGAGLRN)

| | | Your College | Small (| Colleges | 20 <u>15</u> (| Cohort |
|---|---------------------|-----------------|----------------|------------------|------------------|------------------|
| ltem | Variable | Mean | Mean | Effect Size** | Mean | Effect Size** |
| Item 19: During the first three weeks of your first semester/quarter a | t this college, abo | ut how often di | d you do the f | ollowing? | | <u> </u> |
| 1 = Never, 2 = Once, 3 = Two or three times, 4 = Four or more times | 6 | | | | | |
| 19a. Ask questions in class or contribute to class discussions [ENGAGLRN] | ASKQUES | 2.77 | 2.84 | | 2.82 | |
| 19b. Prepare at least two drafts of a paper or assignment before turning it in [ENGAGLRN] | PREPDRFT | 2.11 | 2.10 | | 2.13 | |
| 19e. Participate in supplemental instruction (extra class sessions with an instructor, tutor, or experienced student) [ENGAGLRN] | SUPINSTR | 1.52 | 1.56 | | 1.53 | |
| 19g. Work with other students on a project or assignment during class [ENGAGLRN] | PINCLASS | 2.51 | 2.49 | | 2.49 | |
| 19h. Work with classmates outside of class on class projects or assignments [ENGAGLRN] | PREPOUTC | 1.55 | 1.66 | | 1.59 | |
| 19i. Participate in a required study group outside of class [ENGAGLRN] | GRPSTUDY | 1.22 | 1.32 | | 1.29 | |
| 19j. Participate in a student-initiated (not required) study group outside of class [ENGAGLRN] | NRGSTUDY | 1.22 | 1.33 | | 1.30 | |
| 19k. Use an electronic tool (e-mail, text messaging, Facebook, MySpace, class Web site, etc.) to communicate with another student about coursework [ENGAGLRN] | USEINTMG | 2.29 | 2.19 | | 2.15 | |
| 19I. Use an electronic tool (e-mail, text messaging, Facebook, MySpace, class Web site, etc.) to communicate with an instructor about coursework [ENGAGLRN] | MAILFAC | 2.16 | 2.30 | | 2.26 | |
| 19m. Discuss an assignment or grade with an instructor [ENGAGLRN] | FACASSN | 2.17 | 2.11 | | 2.07 | |
| 19n. Ask for help from an instructor regarding questions or problems related to a class [ENGAGLRN] | CLASSREL | 2.45 | 2.39 | | 2.35 | |
| 19o. Receive prompt written or oral feedback from instructors on your performance [ENGAGLRN] | FEEDBACK | 2.47 | 2.41 | | 2.36 | |
| 19q. Discuss ideas from your readings or classes with instructors outside of class [ENGAGLRN] | FACIDOC | 1.46 | 1.62 | | 1.58 | |
| Item 20.2: Think about your experiences from the time of your decisions semester/quarter. How often did you use the following services? | on to attend this c | ollege through | the end of the | e first three we | eks of your firs | t |
| 1 = Never, 2 = Once, 3 = Two or three times, 4 = Four or more times | 6 | | | | | |
| 20.2d. Face-to-face tutoring [ENGAGLRN] | FFTUSE | 1.34 | 1.33 | | 1.29 | |
| 20.2f. Writing, math, or other skill lab [ENGAGLRN] | SKLABUSE | 1.65 | 1.80 | | 1.71 | |
| 20.2h. Computer lab [ENGAGLRN] | COMLBUSE | 2.23 | 2.18 | | 2.08 | |

* The comparison group and cohort columns on this page EXCLUDE your college.

2015 Benchmark Frequency Distributions - Main Survey

Comparison Group: Small Colleges in the 2015 Cohort*

Entering Students Only

[Weighted]

Engaged Learning (ENGAGLRN)

| | | | Your C | ollege | Small C | olleges | 2015 0 | ohort |
|---|------------------|---|---------------|---------|---------|---------|--------|---------|
| Item | Variable | Responses | Count | Percent | Count | Percent | Count | Percent |
| Item 19: During the first three weeks of your f | irst semester/qı | uarter at this college, about how often did you d | o the followi | ing? | | | | |
| 19a. Ask questions in class or contribute to | ASKQUES | Never | 13 | 7.6 | 1,764 | 8.2 | 8,104 | 8.4 |
| class discussions [ENGAGLRN] | | Once | 43 | 25.9 | 4,745 | 22.1 | 22,454 | 23.3 |
| | | Two or three times | 79 | 48.0 | 10,097 | 47.0 | 44,739 | 46.3 |
| | | Four or more times | 30 | 18.5 | 4,888 | 22.7 | 21,278 | 22.0 |
| | | Total | 165 | 100.0 | 21,494 | 100.0 | 96,575 | 100.0 |
| 19b. Prepare at least two drafts of a paper or assignment before turning it in [ENGAGLRN] | PREPDRFT | Never | 45 | 27.8 | 6,611 | 31.0 | 27,866 | 29.1 |
| | | Once | 60 | 36.8 | 7,380 | 34.6 | 34,338 | 35.8 |
| | | Two or three times | 51 | 31.5 | 5,937 | 27.8 | 27,318 | 28.5 |
| | | Four or more times | 6 | 3.8 | 1,406 | 6.6 | 6,365 | 6.6 |
| | | Total | 163 | 100.0 | 21,334 | 100.0 | 95,887 | 100.0 |
| 19e. Participate in supplemental instruction (extra class sessions with an instructor, tutor, | SUPINSTR | Never | 116 | 70.7 | 14,285 | 66.5 | 65,191 | 67.6 |
| or experienced student) [ENGAGLRN] | | Once | 22 | 13.4 | 3,513 | 16.4 | 15,979 | 16.6 |
| | | Two or three times | 16 | 9.5 | 2,538 | 11.8 | 10,822 | 11.2 |
| | | Four or more times | 11 | 6.4 | 1,129 | 5.3 | 4,492 | 4.7 |
| | | Total | 164 | 100.0 | 21,465 | 100.0 | 96,484 | 100.0 |
| 19g. Work with other students on a project or assignment during class [ENGAGLRN] | PINCLASS | Never | 29 | 17.9 | 4,497 | 20.9 | 19,441 | 20.2 |
| | | Once | 45 | 27.3 | 5,313 | 24.7 | 25,054 | 26.0 |
| | | Two or three times | 67 | 40.4 | 8,288 | 38.6 | 37,467 | 38.8 |
| | | Four or more times | 24 | 14.4 | 3,374 | 15.7 | 14,513 | 15.0 |
| | | Total | 165 | 100.0 | 21,473 | 100.0 | 96,476 | 100.0 |
| 19h. Work with classmates outside of class on class projects or assignments | PREPOUTC | Never | 107 | 65.3 | 12,970 | 60.7 | 60,787 | 63.3 |
| [ENGAGLRN] | | Once | 29 | 17.8 | 3,977 | 18.6 | 18,287 | 19.0 |
| | | Two or three times | 22 | 13.2 | 3,172 | 14.8 | 12,369 | 12.9 |
| | | Four or more times | 6 | 3.8 | 1,259 | 5.9 | 4,575 | 4.8 |
| | | Total | 165 | 100.0 | 21,378 | 100.0 | 96,018 | 100.0 |
| 19i. Participate in a required study group outside of class [ENGAGLRN] | GRPSTUDY | Never | 141 | 85.8 | 17,427 | 81.2 | 78,756 | 81.7 |
| | | Once | 13 | 8.0 | 2,008 | 9.4 | 9,592 | 9.9 |
| | | Two or three times | 8 | 4.6 | 1,324 | 6.2 | 5,685 | 5.9 |
| | | Four or more times | 3 | 1.6 | 709 | 3.3 | 2,417 | 2.5 |
| | | Total | 165 | 100.0 | 21,468 | 100.0 | 96,450 | 100.0 |
| 19j. Participate in a student-initiated (not required) study group outside of class | NRGSTUDY | Never | 137 | 83.8 | 17,021 | 79.7 | 77,846 | 81.0 |
| [ENGAGLRN] | | Once | 18 | 11.2 | 2,281 | 10.7 | 10,056 | 10.5 |
| | | Two or three times | 7 | 4.2 | 1,421 | 6.6 | 5,713 | 5.9 |
| | | Four or more times | 1 | 0.8 | 645 | 3.0 | 2,467 | 2.6 |
| | | Total | 164 | 100.0 | 21,367 | 100.0 | 96,082 | 100.0 |

2015 Benchmark Frequency Distributions - Main Survey

Comparison Group: Small Colleges in the 2015 Cohort*

Entering Students Only

[Weighted]

Engaged Learning (ENGAGLRN)

| | | | Your College | | Small Colleges | | 2015 Cohort | |
|--|--|--------------------|---------------|-------|----------------|---------|-------------|---------|
| Item | Variable | Responses | Count Percent | | Count | Percent | Count | Percent |
| Item 19: During the first three weeks of your f | o the followi | ng? | | | | | | |
| 19k. Use an electronic tool (e-mail, text messaging, Facebook, MySpace, class Web site, etc.) to communicate with another student about coursework [ENGAGLRN] | USEINTMG | Never | 65 | 39.2 | 8,378 | 39.0 | 38,459 | 39.8 |
| | | Once | 22 | 13.6 | 4,481 | 20.8 | 21,178 | 21.9 |
| | | Two or three times | 43 | 25.9 | 4,841 | 22.5 | 20,926 | 21.7 |
| | | Four or more times | 35 | 21.3 | 3,793 | 17.6 | 15,966 | 16.5 |
| | | Total | 165 | 100.0 | 21,493 | 100.0 | 96,530 | 100.0 |
| 19I. Use an electronic tool (e-mail, text messaging, Facebook, MySpace, class Web | MAILFAC | Never | 59 | 36.3 | 6,467 | 30.2 | 29,929 | 31.1 |
| site, etc.) to communicate with an instructor about coursework [ENGAGLRN] | | Once | 40 | 24.5 | 5,485 | 25.6 | 25,716 | 26.7 |
| | | Two or three times | 43 | 26.5 | 5,961 | 27.9 | 26,134 | 27.2 |
| | | Four or more times | 21 | 12.7 | 3,487 | 16.3 | 14,361 | 14.9 |
| | | Total | 163 | 100.0 | 21,400 | 100.0 | 96,140 | 100.0 |
| 19m. Discuss an assignment or grade with an instructor [ENGAGLRN] | FACASSN | Never | 40 | 24.2 | 6,573 | 30.6 | 31,336 | 32.5 |
| | | Once | 70 | 42.7 | 7,484 | 34.9 | 33,676 | 34.9 |
| | | Two or three times | 42 | 25.4 | 5,758 | 26.8 | 24,398 | 25.3 |
| | | Four or more times | 13 | 7.7 | 1,641 | 7.6 | 6,956 | 7.2 |
| | | Total | 165 | 100.0 | 21,456 | 100.0 | 96,366 | 100.0 |
| 19n. Ask for help from an instructor regarding questions or problems related to a | CLASSREL | Never | 34 | 20.5 | 4,722 | 22.0 | 21,925 | 22.8 |
| class [ENGAGLRN] | | Once | 49 | 29.7 | 6,412 | 29.9 | 30,597 | 31.7 |
| | | Two or three times | 56 | 33.8 | 7,584 | 35.3 | 32,368 | 33.6 |
| | | Four or more times | 26 | 16.0 | 2,756 | 12.8 | 11,481 | 11.9 |
| | | Total | 165 | 100.0 | 21,473 | 100.0 | 96,370 | 100.0 |
| 19o. Receive prompt written or oral feedback from instructors on your performance | FEEDBACK | Never | 38 | 23.3 | 4,898 | 22.8 | 23,173 | 24.0 |
| [ENGAGLRN] | | Once | 36 | 21.8 | 6,017 | 28.0 | 28,101 | 29.2 |
| | | Two or three times | 64 | 38.8 | 7,404 | 34.5 | 32,302 | 33.5 |
| | | Four or more times | 26 | 16.0 | 3,139 | 14.6 | 12,788 | 13.3 |
| | | Total | 165 | 100.0 | 21,457 | 100.0 | 96,364 | 100.0 |
| 19q. Discuss ideas from your readings or classes with instructors outside of class | FACIDOC | Never | 118 | 71.9 | 13,229 | 61.7 | 61,599 | 63.9 |
| [ENGAGLRN] | | Once | 24 | 14.8 | 4,194 | 19.6 | 18,483 | 19.2 |
| | | Two or three times | 15 | 9.0 | 2,887 | 13.5 | 11,575 | 12.0 |
| | | Four or more times | 7 | 4.3 | 1,134 | 5.3 | 4,684 | 4.9 |
| | | Total | 165 | 100.0 | 21,444 | 100.0 | 96,341 | 100.0 |
| Item 20.2: Think about your experiences from you use the following services? | Item 20.2: Think about your experiences from the time of your decision to attend this college through the end of the first three weeks of your first semester/quarter. How often did you use the following services? | | | | | | | |
| 20.2d. Face-to-face tutoring [ENGAGLRN] | FFTUSE | Never | 132 | 81.7 | 16,793 | 81.3 | 76,405 | 82.5 |
| | | Once | 14 | 8.9 | 1,822 | 8.8 | 8,420 | 9.1 |
| | | Two or three times | 5 | 3.0 | 1,218 | 5.9 | 4,746 | 5.1 |
| | | Four or more times | 10 | 6.4 | 835 | 4.0 | 2,992 | 3.2 |
| | | Total | 162 | 100.0 | 20,668 | 100.0 | 92,563 | 100.0 |

2015 Benchmark Frequency Distributions - Main Survey

Comparison Group: Small Colleges in the 2015 Cohort*

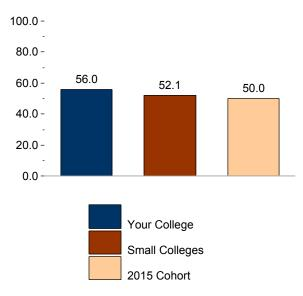
Entering Students Only

[Weighted]

Engaged Learning (ENGAGLRN)

| | | | Your College | | Small Colleges | | 2015 (| ohort |
|--|----------------|--------------------|--------------|--------------|----------------|-------------|--------|---------|
| Item | Variable | Responses | Count | Percent | Count | Percent | Count | Percent |
| Item 20.2: Think about your experiences from you use the following services? | d of the first | three weeks | of your firs | t semester/c | luarter. Hov | v often did | | |
| 20.2f. Writing, math, or other skill lab [ENGAGLRN] | SKLABUSE | Never | 103 | 63.9 | 12,833 | 62.5 | 59,821 | 65.0 |
| | | Once | 23 | 14.5 | 2,198 | 10.7 | 11,128 | 12.1 |
| | | Two or three times | 23 | 14.3 | 2,269 | 11.1 | 9,373 | 10.2 |
| | | Four or more times | 12 | 7.3 | 3,223 | 15.7 | 11,660 | 12.7 |
| | | Total | 162 | 100.0 | 20,523 | 100.0 | 91,981 | 100.0 |
| 20.2h. Computer lab [ENGAGLRN] | COMLBUSE | Never | 64 | 39.6 | 8,957 | 43.3 | 43,094 | 46.4 |
| | | Once | 33 | 20.4 | 3,474 | 16.8 | 16,401 | 17.7 |
| | | Two or three times | 28 | 17.6 | 3,764 | 18.2 | 16,095 | 17.3 |
| | | Four or more times | 36 | 22.4 | 4,508 | 21.8 | 17,261 | 18.6 |
| | | Total | 161 | 100.0 | 20,703 | 100.0 | 92,851 | 100.0 |

Survey of Entering Student Engagement Wayne Community College (2015 Administration) 2015 Benchmark Bar Chart - Main Survey Comparison Group: Small Colleges in the 2015 Cohort* Entering Students Only [Weighted] Academic and Social Support (ACSOCSUP)



* The comparison group and cohort bars on this page INCLUDE your college.

2015 Benchmark Means Report - Main Survey

Comparison Group: Small Colleges in the 2015 Cohort*

Entering Students Only

[Weighted]

Academic and Social Support (ACSOCSUP)

| | | Your College | Small C | olleges | 2015 Cohort | |
|---|----------------------|-----------------|-----------------------|----------------|-----------------|------------------|
| Item | Variable | Mean | Effect Mean Size** | | Mean | Effect Size** |
| Item 18: Think about your experiences from the time of your decisio semester/quarter. | n to attend this col | lege through th | e end of the fi | rst three week | s of your first | |
| 1 = Strongly disagree, 2 = Disagree, 3 = Neutral, 4 = Agree, 5 = Stro | ongly agree | | | | | |
| 18I. All instructors clearly explained academic and student support services available at this college [ACSOCSUP] | RESOURCE | 4.06 | 3.94 | | 3.88 | |
| 18m. All instructors clearly explained course grading policies [ACSOCSUP] | GRADEPOL | 4.38 | 4.27 | | 4.26 | |
| 18n. All instructors clearly explained course syllabi (syllabuses) [ACSOCSUP] | SYLLABI | 4.44 | 4.37 | | 4.36 | |
| 18o. I knew how to get in touch with my instructors outside of class [ACSOCSUP] | FACMEET | 4.38 | 4.31 | | 4.29 | |
| 18q. At least one other student whom I didn't previously know learned my name [ACSOCSUP] | OSTUDNAM | 4.31 | 4.20 | | 4.13 | |
| 18r. At least one instructor learned my name [ACSOCSUP] | FACNAM | 4.44 | 4.35 | | 4.26 | |
| 18s. I learned the name of at least one other student in most of my classes [ACSOCSUP] | STUNAM | 4.40 | 4.32 | | 4.25 | |

^{*} The comparison group and cohort columns on this page EXCLUDE your college.

2015 Benchmark Frequency Distributions - Main Survey

Comparison Group: Small Colleges in the 2015 Cohort*

Entering Students Only

[Weighted]

Academic and Social Support (ACSOCSUP)

| | | | Your College | | Small Colleges | | 2015 C | ohort | |
|---|-------------------|--|---------------|-------|----------------|---------|--------|---------|--|
| Item | Variable | Responses | Count Percent | | Count | Percent | Count | Percent | |
| Item 18: Think about your experiences from the | ne time of your o | end of the first three weeks of your first semester/quarter. | | | | | | | |
| 18I. All instructors clearly explained academic and student support services available at this college [ACSOCSUP] | RESOURCE | Strongly disagree | 3 | 2.0 | 347 | 1.6 | 1,768 | 1.8 | |
| | | Disagree | 9 | 5.9 | 1,330 | 6.2 | 6,967 | 7.3 | |
| | | Neutral | 24 | 15.3 | 3,971 | 18.6 | 18,884 | 19.8 | |
| | | Agree | 61 | 38.1 | 9,202 | 43.2 | 41,382 | 43.3 | |
| | | Strongly agree | 62 | 38.8 | 6,446 | 30.3 | 26,586 | 27.8 | |
| | | Total | 160 | 100.0 | 21,296 | 100.0 | 95,587 | 100.0 | |
| 18m. All instructors clearly explained course grading policies [ACSOCSUP] | GRADEPOL | Strongly disagree | 0 | N/A | 132 | 0.6 | 610 | 0.6 | |
| | | Disagree | 1 | 0.4 | 467 | 2.2 | 2,171 | 2.3 | |
| | | Neutral | 10 | 6.4 | 1,937 | 9.1 | 8,855 | 9.3 | |
| | | Agree | 76 | 47.6 | 9,836 | 46.1 | 44,357 | 46.3 | |
| | | Strongly agree | 73 | 45.6 | 8,949 | 42.0 | 39,720 | 41.5 | |
| | | Total | 160 | 100.0 | 21,321 | 100.0 | 95,713 | 100.0 | |
| 18n. All instructors clearly explained course syllabi (syllabuses) [ACSOCSUP] | SYLLABI | Strongly disagree | 2 | 1.1 | 104 | 0.5 | 427 | 0.4 | |
| | | Disagree | 1 | 0.4 | 318 | 1.5 | 1,628 | 1.7 | |
| | | Neutral | 10 | 6.3 | 1,390 | 6.5 | 6,805 | 7.1 | |
| | | Agree | 61 | 38.2 | 9,194 | 43.2 | 41,141 | 43.1 | |
| | | Strongly agree | 86 | 54.0 | 10,276 | 48.3 | 45,540 | 47.7 | |
| | | Total | 160 | 100.0 | 21,283 | 100.0 | 95,541 | 100.0 | |
| 18o. I knew how to get in touch with my instructors outside of class [ACSOCSUP] | FACMEET | Strongly disagree | 0 | N/A | 123 | 0.6 | 607 | 0.6 | |
| | | Disagree | 1 | 0.8 | 425 | 2.0 | 2,154 | 2.2 | |
| | | Neutral | 12 | 7.6 | 1,793 | 8.4 | 8,541 | 8.9 | |
| | | Agree | 70 | 44.3 | 9,284 | 43.5 | 42,240 | 44.1 | |
| | | Strongly agree | 75 | 47.2 | 9,704 | 45.5 | 42,245 | 44.1 | |
| | | Total | 158 | 100.0 | 21,329 | 100.0 | 95,787 | 100.0 | |
| 18q. At least one other student whom I didn't previously know learned my name | OSTUDNAM | Strongly disagree | 4 | 2.7 | 466 | 2.2 | 2,558 | 2.7 | |
| [ACSOCSUP] | | Disagree | 3 | 2.0 | 953 | 4.5 | 4,898 | 5.1 | |
| | | Neutral | 11 | 6.9 | 2,097 | 9.8 | 10,088 | 10.5 | |
| | | Agree | 62 | 38.8 | 8,239 | 38.6 | 37,820 | 39.5 | |
| | | Strongly agree | 79 | 49.7 | 9,579 | 44.9 | 40,439 | 42.2 | |
| | | Total | 160 | 100.0 | 21,334 | 100.0 | 95,802 | 100.0 | |
| 18r. At least one instructor learned my name [ACSOCSUP] | FACNAM | Strongly disagree | 0 | N/A | 226 | 1.1 | 1,512 | 1.6 | |
| | | Disagree | 2 | 1.1 | 523 | 2.5 | 3,313 | 3.5 | |
| | | Neutral | 11 | 6.7 | 1,481 | 7.0 | 8,106 | 8.5 | |
| | | Agree | 62 | 38.9 | 8,454 | 39.8 | 38,295 | 40.2 | |
| | | Strongly agree | 85 | 53.3 | 10,560 | 49.7 | 44,069 | 46.2 | |
| | | Total | 160 | 100.0 | 21,244 | 100.0 | 95,295 | 100.0 | |

2015 Benchmark Frequency Distributions - Main Survey

Comparison Group: Small Colleges in the 2015 Cohort*

Entering Students Only

[Weighted]

Academic and Social Support (ACSOCSUP)

| | | | Your College | | Small Colleges | | 2015 Cohort | |
|---|----------|-------------------|-----------------|-------------|-----------------|-------------|-------------|---------|
| Item | Variable | Responses | Count | Percent | Count | Percent | Count | Percent |
| Item 18: Think about your experiences from the time of your decision to attend this college through the end | | | of the first th | ree weeks c | of your first s | semester/qu | arter. | |
| 18s. I learned the name of at least one other student in most of my classes [ACSOCSUP] | STUNAM | Strongly disagree | 4 | 2.4 | 279 | 1.3 | 1,700 | 1.8 |
| | | Disagree | 2 | 1.3 | 659 | 3.1 | 3,938 | 4.1 |
| | | Neutral | 8 | 4.7 | 1,565 | 7.3 | 8,007 | 8.4 |
| | | Agree | 60 | 37.4 | 8,297 | 38.9 | 37,562 | 39.2 |
| | | Strongly agree | 87 | 54.3 | 10,526 | 49.4 | 44,593 | 46.5 |
| | | Total | 160 | 100.0 | 21,326 | 100.0 | 95,799 | 100.0 |